國立中央大學八十六學年度碩士班研究生入學試題卷

所別: 機械工程研究所 两组 科目:

流體力學

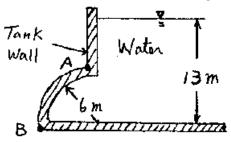
共2質 第/質

4 Bastc Fluid Properties (score: 10 points)

- Please write down the (SI) units of the following fluid properties: (i) Mass diffusivity, D; (ii) Thermal diffusivity, α; (iii) Momentum (kinematic) viscosity,
 v. (2 points)
- (b) From their units, please briefly comment the physical importance of the above three transport properties. (2 points)
- (c) Using D, v, and α to construct (write down) the one-dimensional transport equations of mass (Fick's law of diffusion), momentum (Newton's second law of diffusion), and heat (Fourier's law of conduction). (6 points)

Hydrostatics (score: 10 points)

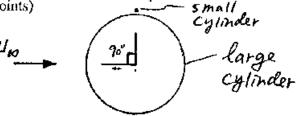
A tank wall has the shape shown below. Please determine the vertical and horizontal components of the force of the water on a 1 meter length of the curved section AB.



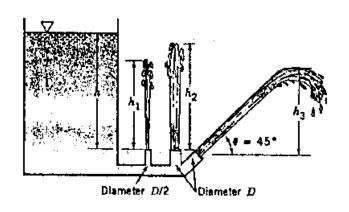
Potential Flow

(score: 15 points)

Consider potential flow past a large circular cylinder. Suppose a very small circular cylinder is located as sketched below. What is the maximum speed in this flow field, and where does it occur? (6 points)



- (b) (i) Please sketch the flow streamlines of a two dimensional stagnation flow on a solid plate. (ii) How long will it take a particle traveling on an ideal stagnation streamline to reach the stagnation point? (9 points)
- Water flow from the large open tank shown below. If viscous effects are neglected, determine the heights, h1, h2, and h3, to which the three streams rise. (15%)



图为

國立中央大學八十六學年度碩士班研究生入學試題祭

所別:

機械工程研究所

丙組

流量

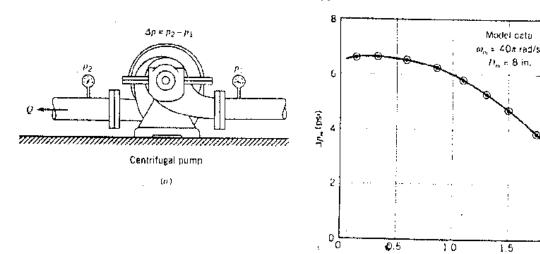
共2頁第2頁

2.0

 $Q_{m}(R^{3}/s)$

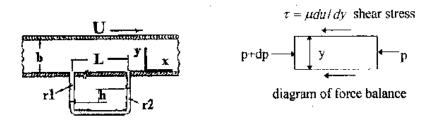
The pressure rise, Δp , across a centrifugal pump (see Fig. a) can be expressed as (15%) $\Delta p = f(D, \omega, \rho, Q)$

where D is the impeller diameter, ω the angular velocity of the impeller, ρ the fluid density, and Q the volume rate of flow through the pump. A model pump having a diameter of 8 in. is test in the laboratory using water. When operated at an angular velocity of 40π rsd/s the model pressure rise as a function of Q is shown in Fig. b. Use this curve to predict the pressure rise across a geometrically similar pump (prototype) for a prototype flowrate of 6 ft³/s. The prototype has a diameter of 12 in. and operate at an angular velocity of 60π rsd/s. The prototype fluid is also water.



6 (20 %) A viscous fluid (specific weight=r1, viscosity coefficient μ) is contained between two infinite horizontal parallel plates (height=b) as shown in the figure. The fluid moves between the plates under the action of a pressure drop (dp). And the upper plate moves with a velocity U while the bottom plate is fixed. A U-tube manometer (specific weight=r2) connected between two points (distance-L) along the bottom indicates a differential reading of h.

- (a) Derive the expression of velocity profile u in terms of above given values (r1, r2, y, b, h, L, μ , U). You can derive the expression based on the given diagram of force balance. (8%)
- (b) Describe the effect of pressure drop on the velocity profile. (4%)
- (c) Find the distance from the bottom which maximum velocity occurs. (8%)



7 (15%) Consider a convergent-divergent nozzle and assume the flow is adiabatic and inviscid. Briefly plot p/p_0 vs. x (like the one shown in the figure) and briefly explain how is it occur (e.g. inlet and exit conditions) for the following conditions (a) and (b). The symbols used are: p=static pressure, p_0 -stagnation pressure, h_0 =stagnation enthalpy, p^* =static pressure at throat.

- (a) The normal shock appears inside the divergent portion of the nozzle. (5%)
- (b) The expansion wave appears at the exit plane of the nozzle. (5%)
- (c) Explain the choking condition, and which condition.(a) or (b) has choking phenomena. (5%)

